UC San Diego Library by the Numbers 2016-17

Collections
\$10.1.1M
\$15.5M
48%

Operations
\$6.8M
21%

LIBRARY EXPENDITURES \$32.4 Million

- Collections (print & digital) \$10.1 Million
 - Operations \$6.8 Million

(including information technology and building projects)

■ Salaries \$15.5 Million

STAFFING

- 261 Staff (including 58 librarians)
- 191 Student Employees



FACILITIES

- 4 Facilities; 280,040 ASF
- Open 136 Hours Weekly (including 24/5 Overnight Study)
- 2,121,734 People Entered for the Year
 - 42,924 Entered Each Week
 - 6,132 Entered Each Day
- Seating for 4,077 (11% of student enrollment)
- 54 Group Study Rooms + 3 Presentation Practice/Media Rooms
- 397 Computers for Student Use

GEISEL LIBRARY

BIOMEDICAL LIBRARY BUILDING

Scripps Archives & Library Annex (Open by appointment)

(Collection storage & management facility; ope by appointment)

COLLECTIONS

- 3,222,407 Print Volumes
- 1,262,361 Electronic Books
- 126,374 Journals & Serials
- 1,173 Electronic Reference Sources
- 201,266 Items Digitized by the Library
- 15,808 Manuscript & Archival Units
- 43,802 Maps
- 2,143,230 Microfiche



- 57,116 Information & Reference Questions Answered (in-person & online)
- 665 Presentations to groups
 - 31,544 Participants
- 272,660 Items Checked Out
- 16,748 Items Supplied to UCSD from Other Libraries
- 36 Library Tours
 - 524 Attendees
- 120 Events
 - 8199 Attendees
- 24 Exhibits
- 2,304,885 Prints & Copies Made by Users
- 64,855 Group Study Room Reservations







UC San Diego Library by the Numbers 2016-17



USE OF DIGITAL COLLECTIONS

- 10,210,123 Uses of Items Included in UC-wide E-Resource Packages
 - 73% is use of E-Journals
 - 27% is use of E-Books & Databases
- 2,807,731 Searches of the Library's Online Catalog
- 223,770 E-Reserves Hits (E-Text & Streamed Media)
- 736,212 Searches of Library Digitized Collections
- 895,248 Views of Library Digitized Collections
- 536,718 Views/Downloads of Library-developed Content on the UCTV Library Channel
- 14,843 Views of Library-developed Content on YouTube



LIBRARY WEBSITE

- **2**,000,594 Visits
- 5,242,563 Page views
- 973,274 Unique Visitors
- 47.6% New Visitors



SOCIAL MEDIA

- Library Blogs
 - 40,291 Posts Viewed
 - 34,601 Unique Visits
- Facebook
 - 3,267 Geisel Page Likes
 - 1,022 Biomedical Library Page Likes
 - 955 Library Page Likes
- 1,789 Followers on Twitter
- 2,087 Followers on Instagram
- 10,089 Followers of Special Collections & Archives on Tumblr



2017 UC San Diego Student Satisfaction Survey Background

2nd year Library participated

[23rd annual]

Survey period was Jan. 11 to Feb. 17

Fifty-two (52) service areas rated

[2 from Academic Affairs, including the Library]

34,300 students invited to participate

4,994 rated Library

[14.6% of those invited to participate]

10 standard satisfaction questions + 3 openended questions + Net Promoter Score (NPS)



2017 Survey Questions

10 satisfaction questions

Scale = Extremely Satisfied, Very Satisfied, Somewhat Satisfied, Not Very Satisfied, Not At All Satisfied, N/A

Note: Campus survey administrators mistakenly added "Geisel" to #1 (Overall) and #11 (NPS) and deleted it from #2 (group study) and #3 (individual study)

- Overall satisfaction
- Study spaces (group and individual)
- Collections
- Course reserves
- Check-out/Reserves desk staff
- In-person and virtual assistance
- Online research guides
- Website
- Keeping them informed

3 open-ended questions

- What like best
- How to improve
- Things for us to keep in mind as we plan to renovate

Net Promoter Score (NPS)

(new this year)

 How likely is it that you would recommend the Geisel Library to a friend or colleague?



2017 Library Results

Overall Satisfaction

- Good range (3.98 out of 5.0); similar to previous year's score (4.00)
- Net Promoter Score in the *Good* range at 29

Highest Scores

- "Check-out/Reserves desk staff" (4.19)
- "In-person and virtual assistance" (4.07)
- Collections (4.04)

Changes in Scores from 2016

- 7 scores went up
- 3 scores went down
- Biggest change:
 "Online research guides"; went up from 3.97 to 4.02



Opportunities & Strengths

Primary Opportunities – where changes would have the biggest impact

- Spaces that support collaborative or group study
- Spaces that support individual or solo study

Secondary Opportunities – where changes would have some impact

- Keeping me informed
- Website

Strengths – keep up the good work

- Collections
- Online research guides
- In-person and virtual assistance
- Course Reserves
- Check-out/Reserves desk staff



Most Frequent Comments

What Like Best

- Study spaces
- Pleasantness of spaces
- Collections
- Audrey's/food options
- Staff
- General positive remarks

How to Improve

- More study space
- Library maintenance (bathrooms, carpets, furniture, elevators)
- Increase Library/cafe hours
- More working outlets and chargers

Things to keep in mind as plan to renovate

- Maximize study space
- Minimize noise and interruptions to service
- More electrical outlets
- Attractiveness (e.g., color, light, air flow, plants)
- More computers and updated software
- Improve the quality and comfort of furniture



Survey Data Available

<u>Scores</u> — mean (i.e., average) scores of responses to the standard satisfaction questions

1. Summary Report

Includes:

- Analysis of the mean scores in response to the satisfaction questions
- Strengths and opportunities
- Table summarizing the mean scores by student classification (Freshman, Sophomore, Junior, Senior, Graduate Student, Medical, PhD, Pharmacy)

Format: PDF

2. Ratings Analysis in Tableau

Responses to each satisfaction question coded by:

- Student classification
- Academic level (Undergraduate or Graduate)
- College affiliation
- Major

Format: Tableau

<u>Comments</u> - comments made in response to each of the openended questions (over 1500 responses per question)

1. Library Comments

Verbatim comments in response to each question. There is a separate report for each.

Format: PDF

2. Library Comments Spreadsheet

For each question, verbatim comments coded by:

- Student classification
- Academic level
- Major
- Major type (STEM, Humanities, Social Sciences, Undeclared/Unaffiliated)
- Topic
 - each question is coded by different topics
 - there is a separate code guide for each question

Format: Excel

3. Library Open-Ended Response Summaries

For each question:

- Number and percent of comments made about each topic
- Topics crossed by academic level and major type

Format: PowerPoint





Capital Program Update Library Student Advisory Council October 17, 2017



Library Projects

- Geisel Restroom Renovations
- Geisel Library Revitalization Initiative (GLRI)
 - Geisel 8th Floor Renovations
 - Geisel Ist and 2nd Floor Renovations



Geisel Restroom Renovations

(Phase I)

Create ADA-accessible/Gender Neutral restrooms on Floors 4-8

Create large multi-person restroom on Floor 8

Current Phase
Construction Bid Process

Completion Date
Early 2018



Gender Neutral

Geisel Restroom Renovations

(Phase II)

Renovate existing multi-person restrooms on Floors 4-7

Current Phase
Construction Bid Process

Completion Date
Spring 2018





GLRI—Geisel 8th Floor Renovations

Create a flexible, updated study space

Current Phase
Construction Drawings

Completion Date
Spring 2018





GLRI—Geisel 1st and 2nd Floor Renovations

Create public spaces that are modern, collaborative, and technology-rich.

Current Phase Planning

Completion Date
Fall 2020

GIE Open Study (concept)

G2E Commons (concept)



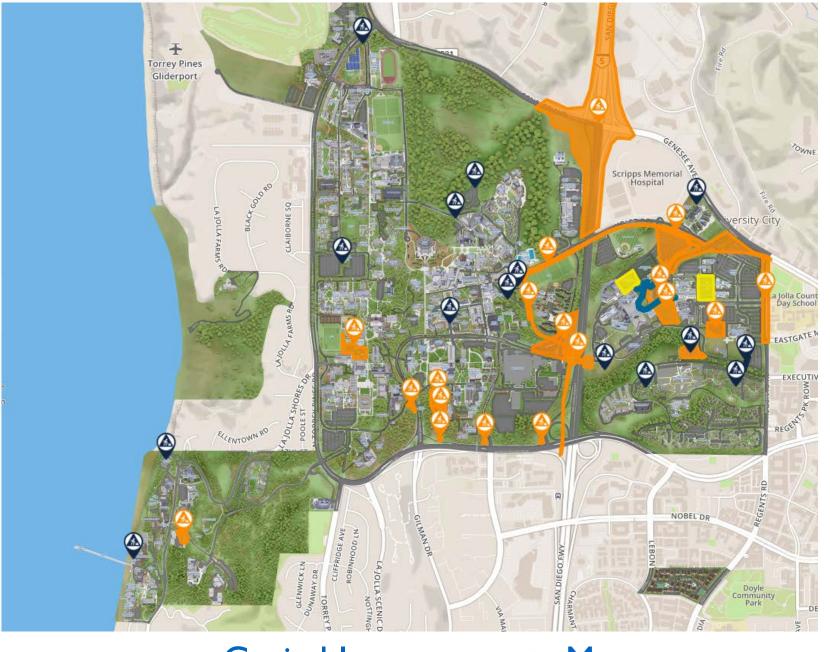
Timeline of Library Capital Construction Projects





Campus Projects

- Osler Parking Structure
- Voigt Parking Structure
- Engineering Interdisciplinary Building



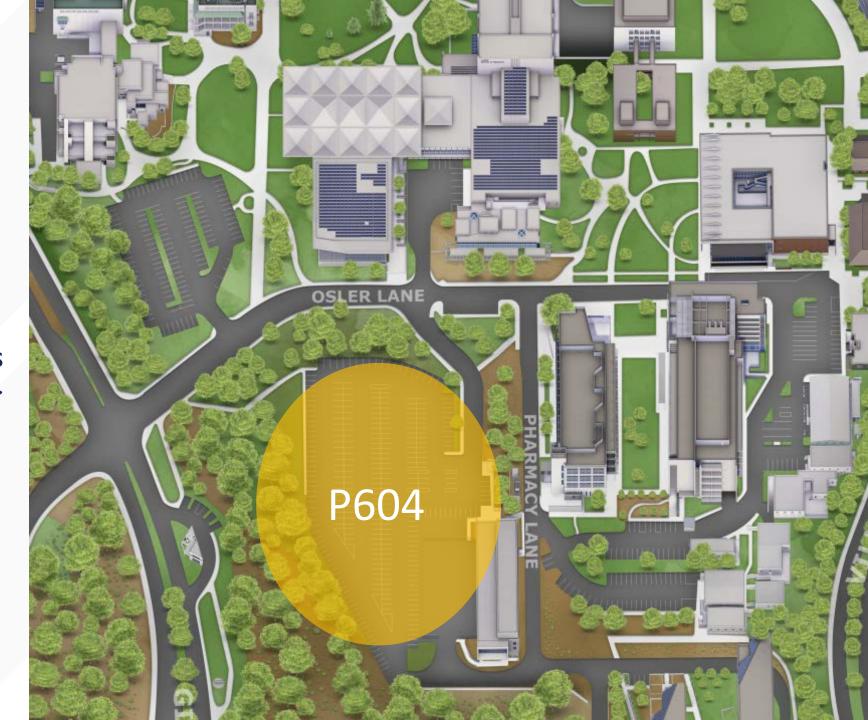
Capital Improvements Map

Osler Parking Structure

- Multi-level
- 1,350 parking spaces
- Replaces P604 (316-space surface)
- New Gilman Drive access to reduce traffic on Osler Lane.

Current Phase
Construction

Completion Date Fall 2018

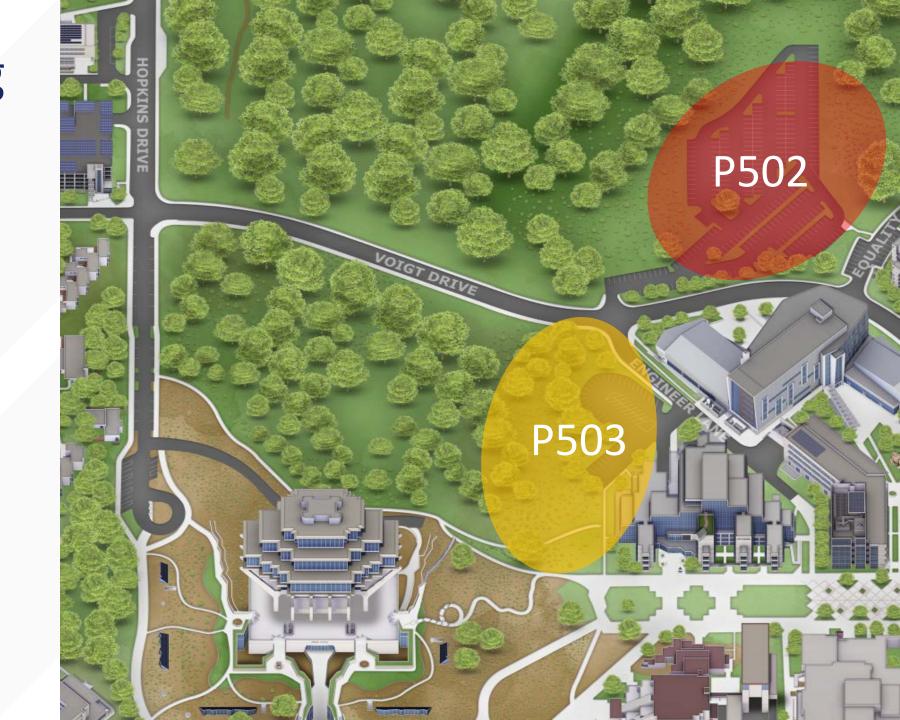



Voigt Parking Structure

- Multi-level
- 800-900 parking spaces
- Replaces P503 (50-space surface)
- To accommodate P502 (355-space surface)

Current Phase
Schematic Design

Completion Date Early 2019





- Parking StructureGarden Roof
- 2 Engineer Lane Bike Path
- **3** Canyon Trail
- Warren Mall Completion
- **5** Price Center Connection
- **6** Voigt Bike Lanes



Engineering Interdisciplinary Building

- New teaching and research facilities and laboratories
- 205,000 gross ft²
- Replaces P502

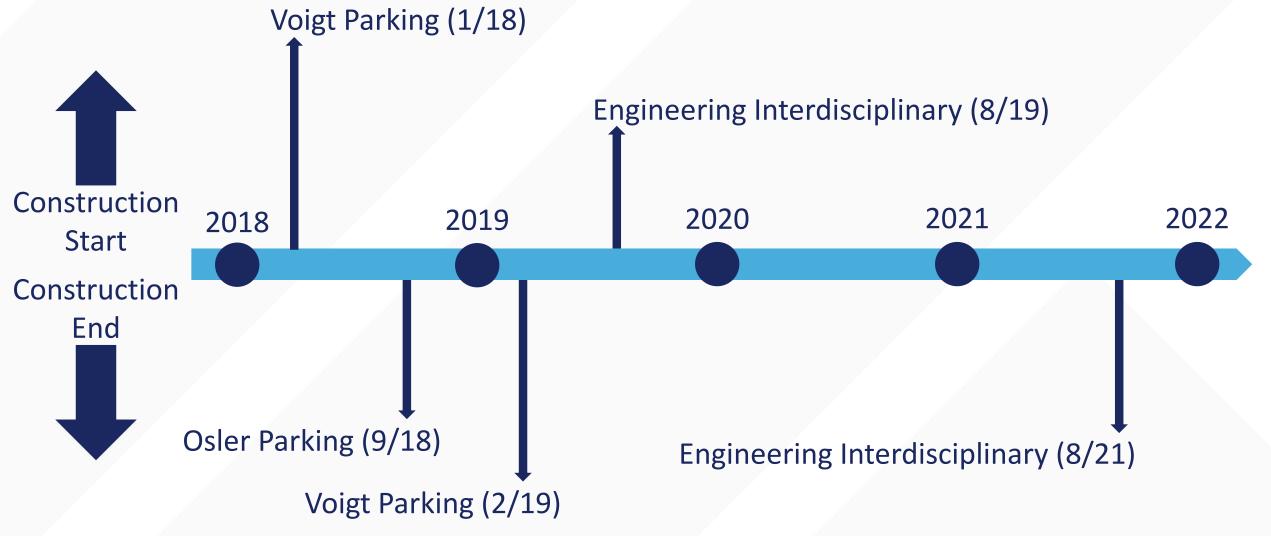
Current Phase Planning

Completion Date Fall 2021



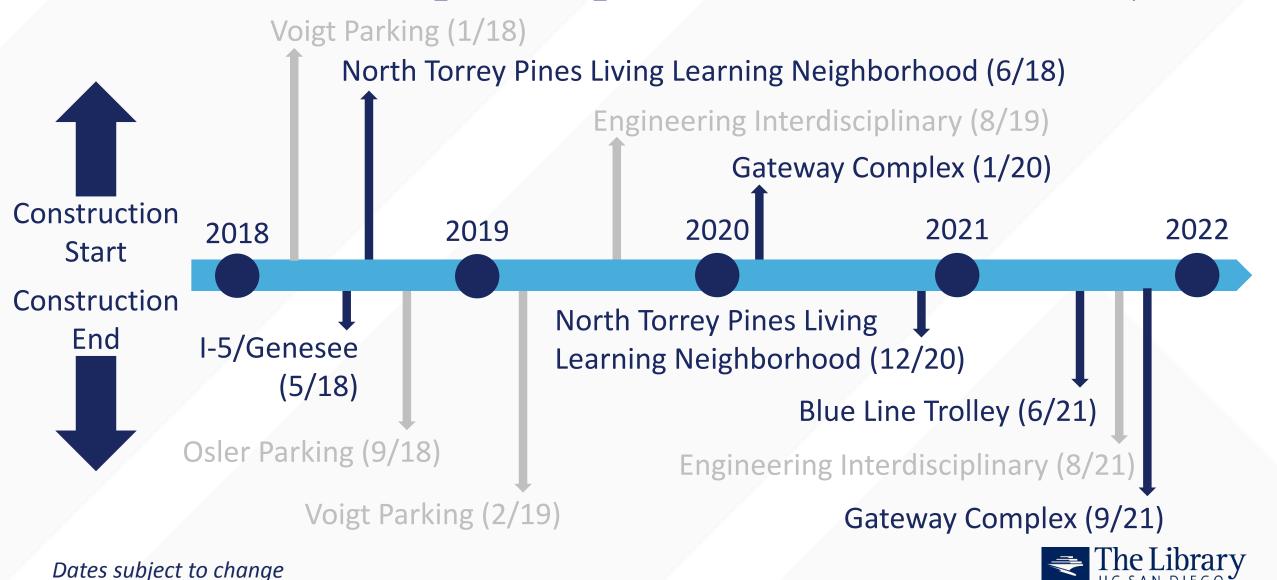


Timeline of Campus Capital Construction Projects





Timeline of Campus Capital Construction Projects



Visioning Videos



University Center Gateway Complex

Expanded Core (including trolley)

North Torrey Pines Living and Learning Neighborhood

